



The Family Of...





Post Office Box 200, 200 Old Mill Road Mauldin, SC 29662 Phone: 864/297-6655 Fax: 864/297-9987 E-Mail: info@compxnet.com www.nclnet.com



3000 North River Road River Grove, IL 60171 Phone: 708/456-1100 Fax: 708/456-9476 E-Mail: sales@compxnet.com www.fortlock.com



915 Sherwood Drive Lake Bluff, IL 60044-2203 Phone: 847/234-1864 Fax: 864/234-7922 E-Mail: sales@compxnet.com www.timberlinelock.com



Post Office Box 200, 200 Old Mill Road Mauldin, SC 29662 Phone: 864/297-6655 Fax: 864/297-9987 E-Mail: info@compxnet.com www.chicagolock.com

Table of Contents

Description Page Cam Lock Accessory Kit12 Cam Locks - Double Bitted10 Cam Locks - Single Bitted6 Cam Locks - Tubular Gem Series13 Cam Locks - Thumb Turn12 Drawer Locks - Tubular Gem Series14 Miniature "T" Lock11 Showcase Lock - Double Bitted10 Sliding Door Lock - Tubular Gem Series14 Switch Lock - Tubular Gem Series13 Threaded Shaft Lock - Double Bitted10 Threaded Shaft Lock - Single Bitted9 Threaded Shaft Lock - Tubular Gem Series14 Trailer & Gate Lock11

Multi-Function Lock Line

The Concept of Multi-Function:

The concept of Multi-Function is to make one bag of components available to produce many different functioning locks (up to 6 different functions in our single bitted lock bag). This enables the locksmith to carry fewer locks in inventory while still having complete stock on hand. Multi-Function bagged cam locks include our patented Wonder Washer, which allows for installation into either wood or metal without the use of a double "D" punch.

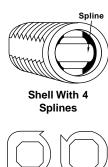
Multi-Function locks are available through several programs CompX Fort has developed. The STOCK LOCKS program provides 5 CompX Fort keyed alike and various keyed different codes, shipped in 24 hours of receipt of order. CompX Fort's Key Code program offers shipment of Multi-Function locks keyed to popular codes of other manufacturers within 3-4 weeks of receipt of order. All other key codes (Key To Order - KTO) are available within CompX Fort Lock's standard lead times.

The Multi-Function Line:

Many of our popular lock series are designed for Multi-Function usage.

- Single bitted cam lock
- Wood drawer or door lock
- Gem tubular cam lock
- Single bitted showcase lock
- Double bitted cam lock
- Double bitted showcase lock
- Gem tubular switch lock
- Metal desk drawer lock

A typical Multi-Function product.



Cam Stops

180



2 Spline Fillers To Insert In Splines As Required

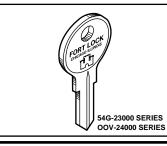


Wonder Washer

LOCK PROVIDED WITH PARTS FOR SIX DIFFERENT FUNCTIONS						
Function Key Key Parts Used						
	Rotation	Removable at:	Cam Stop	Spline Filler Place at		
1	12-3 CW	12	90° RT	3:00 & 9:00		
2	12-3 CW	12, 3	90° RT			
3	12-6 CW	12, 6	180° RT	3:00 & 9:00		
4	12-9 CCW	12	90° LFT	9:00 & 3:00		
5	12-9 CCW	12, 9	90° LFT			
6	12-6 CCW	12, 6	180° LFT	9:00 & 3:00		

Universal Keying Matrix

MANUFACTURER	KEY CODE	KEY PROFILE	KEY BLANK	MULTIFU	AL LOCK	
				23000	240	
	SEARS 4001-4050	~~	54C			
	SEARS 4001-4050		54C		-	
	SEARS 4201-4250		54C			
	4001-4050		54C			
ALL LOCK	4001-4050		54C			
	4201-4250		54C			
	4201-4225		54C			
	PK502-999 (SWITCHLOCK)		54C			
	PK502-999		54G	•		
	AMXXX-CODES		54G			
	FAB24		54G		<u> </u>	
CCL	AUE1-700		000			
<u> </u>	CAT1-200		SOOV			
	LL226-LL275		54A			
	W1000-W1050 (EVEN #)		54A			
	SEARS W1000-W1050 (EVEN #)		54A			
	LL61-LL139	<u></u>	54A		<u>.</u>	
CHICAGO	SEARS LL61-LL139		54A			
	W1000-W1049 (ODD #)		54B			
	SEARS W1000-W1049 (ODD #)		54B			
	LL331		54G			
	1250-1499		54G			
	LLMK		54E			
	ALXXX-CODES		54G			
ESP	ES101-204		54G			
	SL342		54G			
	UC380		54G			
	004-336		54G		ļ	
FORT LOCK	F004-336		M54G			
	001-1000		000			
	S01-336		SOOV		-	
	EL130		54C			
	HL201-400		54G			
HUDSON	HC714-840		54G	•		
	MM750-999		54G			
	HL959		54G			
	SEARS 2001-2050		54A			
	LL201H-LL225H		54A			
	SEARS LL201H-LL225H		54A		ļ	
HURD	2001-2050		54A			
	SEARS 2077-2099	<u></u>	54D			
	2051-2101	<u></u>	54D			
	GH067	-~	54G		ļ	
ILCO	603		54G			
LORI	PB089,PB092		54C	ļ		
	EB1-240		54G		L	
NATIONAL	C001A-633A		54D	E	l	
MAILUNAL	D127A	ال المحمد	54D		1	



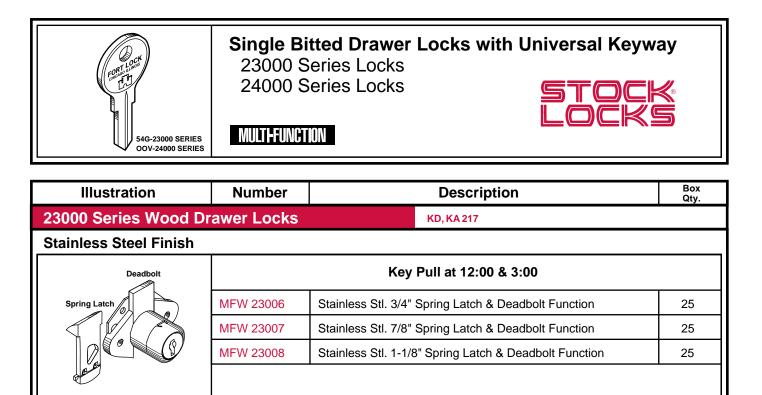
Single Bitted Cam Locks with Universal Keyway

23000 Series Locks 24000 Series Locks



MULTI-FUNCTION

Illustration	Number	Description	Box Qty.				
23000 Series Cam Loc	ks	KD, KA 217, 221, 224, 237, 238					
Stainless Steel Finish							
	MFW 23038	Stainless Steel 7/16" 'A' Dimension	25				
	MFW 23058	Stainless Steel 5/8" 'A' Dimension	25				
	MFW 23078	Stainless Steel 7/8" 'A' Dimension	25				
	MFW 23118	Stainless Steel 1-1/8" 'A' Dimension	25				
	MFW 23138	Stainless Steel 1-3/8" 'A' Dimension					
	MFW 23168	Stainless Steel 1-3/4" 'A' Dimension	25				
Brass Finish							
	MFW 23038B	Brass 7/16" 'A' Dimension	25				
	MFW 23058B	Brass 5/8" 'A' Dimension	25				
Co Co	MFW 23078B	Brass 7/8" 'A' Dimension					
	MFW 23118B	Brass 1-1/8" 'A' Dimension	25				
	MFW 23138B	Brass 1-3/8" 'A' Dimension	25				
	MFW 23168B	Brass 1-3/4" 'A' Dimension	25				
04000 0							
24000 Series Cam Loc	KS	KD, KA Cat15, Cat30, Cat45, Cat60					
Stainless Steel Finish							
	MFW 24038	Stainless Steel 7/16" 'A' Dimension					
	MFW 24058	Stainless Steel 5/8" 'A' Dimension					
	MFW 24078	Stainless Steel 7/8" 'A' Dimension					
	MFW 24118	Stainless Steel 1-1/8" 'A' Dimension					
A	MFW 24138	Stainless Steel 1-3/8" 'A' Dimension					
	MFW 24168	Stainless Steel 1-3/4" 'A' Dimension					
Brass Finish		(NON-STOCK)					
	MFW 24038B	Brass 7/16" 'A' Dimension					
	MFW 24058B	Brass 5/8" 'A' Dimension					
war for the second	MFW 24078B	Brass 7/8" 'A' Dimension					
	MFW 24118B	Brass 1-1/8" 'A' Dimension					
	MFW 24138B	Brass 1-3/8" 'A' Dimension					
A MARKEN AND A MARKAN		Brass 1-3/4" 'A' Dimension					



Brass Finish

Deadbolt Spring Latch		Key Pull at 12:00 & 3:00	
	MFW 23006B	Brass 3/4" Spring Latch & Deadbolt Function	25
	MFW 23007B	Brass 7/8" Spring Latch & Deadbolt Function	25
	MFW 23008B	Brass 1-1/8" Spring Latch & Deadbolt Function	25

24000 Series Wood Dr	awer Locks	KD, KA Cat15, Cat30, Cat45, Cat60				
Stainless Steel Finish		(NON-STOCK)				
Deadbolt		Key Pull at 12:00 & 3:00				
Spring Latch	MFW 24006	Stainless Steel 3/4" Spring Latch & Deadbolt Function				
	MFW 24007	Stainless Steel 7/8" Spring Latch & Deadbolt Function				
	MFW 24008	MFW 24008 Stainless Steel 1-1/8" Spring Latch & Deadbolt Function				
ana ana						
Brass Finish		(NON-STOCK)				
Deadbolt		Key Pull at 12:00 & 3:00				
Spring Latch	MFW 24006B	Brass 3/4" Spring Latch & Deadbolt Function				
	MFW 24007B	Brass 7/8" Spring Latch & Deadbolt Function				
	MFW 24008B	Brass 1-1/8" Spring Latch & Deadbolt Function				
a a a						



Single Bitted Drawer & Showcase Locks STOCK LOCKS

23000 Series Locks - Key Codes Shown Below (54G Keyway) 24000 Series Locks - Key Codes - CAT 15, 30, 45, 60 (OOV Keyway)

MULTHFUNCTION

Illustration	Number	Description	Box Qty.
Metal Drawer Lock - S	tainless Steel F	inish KD, KA 217, 221, 224, 237, 238	
	Multi-function		
	MFW 23010	25	
Metal Drawer Locks - I	Brass Finish	KD, KA 217, 221, 224, 237, 238	
	Multi-function	Bolt 4 Bolt 2 7/45"	
BOLT # 2 BOLT # 1 BOLT # 1 BOLT # 1 BOLT # 1 BOLT # 1 BOLT # 1 BOLT # 2 BOLT # 2 BOL	MFW 23010B (NON-STOCK)	Bolt 1 5/16" Bolt 2 7/16" Throw -21/32"+ +-3/16" 3/16"	
Metal Drawer Lock - Sp	ring Latch - Sta	inless Steel KD, KA 217, 221, 224, 237, 238	
A	D 23011 (NON-STOCK)	Slam Latch Action 90° Key Turn to Open Key Removable at 12:00 & 3:00 Removable Cylinder for Rekeying 'A' Dimension 21/32"	
Showcase Lock - Woo	d/Glass - Nicke	El Finish KD, KA 217, 221, 224, 237, 238	
Showcase Lock - Woo]
	• Multi-function	2 One-Way Bars, Wood & Glass 90° Key Turn to Open Key Removable at 12:00 Removable Cylinder for Rekeying Anti-Spread Housing	10

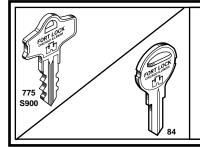


Single Bitted Door, Switch, & Threaded Shaft Locks with Universal Keyway

23000 Series Locks



Illustration	Number	Description	Box
		Description	Qty.
Sliding Door Lock - Ni		KD, KA 217, 221, 224, 237, 238	
A O C C C C C C C C C C C C C C C C C C	SD 990	Plunger Action, Wood Door Lock 23000 Series Keyway 'A' Dimension, 1-1/4" 15/32" Bolt Throw Key Pull at 12:00 only in unlocked position (3:00) Turn key back to 12:00 to remove key, then push plug in to lock	25
Switch Lock - Maintai	ning - Nickol Fir	kD KA 247 224 227 229	
Switch Lock - Maintai	ling - Nickel Fil	KD, KA 217, 221, 224, 237, 238	
A Contraction of the second se	SW2-3118AD	23000 Series Keyway 'A' Dimension, 1-1/8" Lead Length 10" 2 Key Pulls at 12:00 & 3:00 Maintains Contact at 3:00, Open at 12:00 7 Amps - 110VAC (Resistive Load)	10
Switch Lock - Moment	tary - Nickel Fin	ish KD, KA 217, 221, 224, 237, 238	
A Contraction of the second se	SW20-3118MC	23000 Series Keyway 'A' Dimension, 1-1/8", Lead Length 10" 1 Key Pull at 12:00 Only Momentary Contact at 3:00, springs back to 12:00 7 Amps - 110VAC (Resistive Load)	10
Threaded Shaft Lock -	Stainless Steel	Finish KD, KA 217, 221, 224, 237, 238	
	(NON-STOCK)	Universal Keyway - 23000 Series Threaded Shaft L 'A' Dimension 8", 'B' Dimension - 7/8"	_ock
	TS 23078BD	2 Key Pulls at 12:00 and 6:00	
B	TS 23078U	4 Key Pulls at 12:00, 3:00, 6:00 and 9:00	
	Note: Prices based on	'A' Dimension of 8". Add \$1.00 to list for longer lengths.	
		re available through the STOCK LOCKS program	



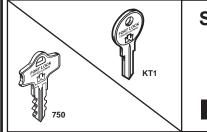
Double Bitted High Security Locks

29000 Series - 5 Tumbler Locks 16000 Series - 10 Tumbler Locks



MULTI-FUNCTION

Illustration	Number Description					
Cam Locks - Stainless	Steel	KD, KA D3012, D	3045, D3059, D3085, D3165			
	Multi-function	(Not Available Master Keyed)				
	MFW 29058	5/8" 'A' Dimension - 5	Tumbler	25		
	MFW 29078	MFW 29078 7/8" 'A' Dimension - 5 Tumbler				
	MFW 29118	1-1/8" 'A' Dimension -	5 Tumbler	25		
	MFW 29138	1-3/8" 'A' Dimension -	5 Tumbler	25		
Wood/Glass Showcase	e Lock - Nickei	Plated kD, kA D3012, L	3045, D3059, D3085, D3165			
	Multi-function	(Not Available Master Keyed)				
and the second sec		2 One-Way Bars, Wood	t & Glass			
Contraction of the second seco	MFWSG 29000	Removable cylinder for	Rekeying	10		
		Anti-Spread Housing				
Threaded Shaft Locks	- Stainless Ste	el KD, KA D3012, D	3045, D3059, D3085, D3165			
(Not Available		29000 Series Lock				
Master Keyed)	TS 29078BD (NON-STOCK)	'A' Dimension 8", 'B' Dir 2 Key Pulls at 12 and 6	nension 7/8"			
	(-				
	TS 29078U	29000 Series Lock 'A' Dimension 8", 'B' Dimension 7/8"				
B	(NON-STOCK)	4 Key Pulls at 12, 3, 6 a	and 9			
	Note: Pric	es based on 'A' Dimension of 8". Add \$	1.00 to list for longer lengths.			
16000 Series Maxi Can	n Locks - Nicke	Plated 287 KD, KA 1612	4, 16272, 16119, 16219, 16219			
	(NON-STOCK) V	Vithout Cam - Must Specify Ca	am			
	16058	5/8" 'A' Dimension				
	16078	7/8" 'A' Dimension	10 Tumbler Locks Key Pull at 12:00			
	16118	1-1/8" 'A' Dimension	Mounting Hole Size 3/4" DIA. X 11/16" DD Flats			
	16138	1-3/8" 'A' Dimension				
		Normal lead time for this pro	oduct 4 weeks.			



Special Purpose Locks Trailer & Gate Lock Miniature 'T Cam Lock



MULTHFUNCTION

Illustration	Number	Description	Box Qty.
Trailer & Gate Lock		670 KD, KA 1339	
	TL-37	5000 Series Double Bitted, 6 Tumbler, Key Retaining, Solid Die Cast Construction, Key Blank 750 90° Key Rotation Key Retained in Unlocked Position	25
Miniature 'T' Lock - Mu	ltifunction	125 KD, KA K001, K002, K024	
A Construction	1T-058	Miniature Lock-For Glass & Plastic Doors 'A' Dimension, 11/16" Straight and 1/16" Offset Cams Mounting Hole 15/32" DIA X 27/64" DD Flats 90° Key Rotation Key Removable at 12:00 and 3:00	25



Thumb Turn Locks

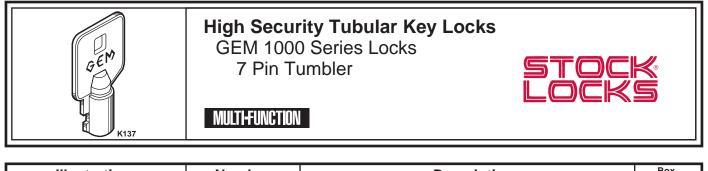
Cam Lock Accessory Kit



MULTI-FUNCTION

Typical Thumb Turn

Illustration	Number	Description	Box Qty.
Thumb Turn Cam Loc	k		
	MFW TT058	5/8" 'A' Dimension	25
	MFW TT078	7/8" 'A' Dimension	25
		Standard thumb turn cam lock provided with our Multi-Function packaging, which includes a straight cam, offset cam, wonder washer, and hex nut.	
Locking Thumb Turn	Cam Lock	KD, KA, K055, K078, K026	
	MFW LT058	5/8" 'A' Dimension (Available in KD & KO55 only)	25
	MFW LT078	7/8" 'A' Dimension	25
		A unique thumb turn cam lock with a key lock. Available KA & KD. Multi-Function packaging, which includes a straight cam, offset cam, wonder washer, and hex nut. <i>Key can be removed in locked or unlocked position.</i>	
Heavy Duty Thumb T	urn Cam Lock		
* Padlock	MFW PLTT078	A heavy duty thumb turn cam lock, which is locked with a padlock. Ideal for industrial applications. Multi-Function packaging, offering straight cam, offset cam, wonder washer, and hex nut. Maximum Shackle Diameter 1/4" 'A' Dimension, 7/8" <i>* Padlock not included.</i>	25
Cam Lock Accessory	Kit		
Contraction of the second seco	AK-100 Our accessory kit con plastic case. The kit is	am AW1 Spur Washer DC-1 Dust Cap 201 Hook Cam BF1 814 Bent Car SF4000 Straight Cam Doubled Ended Ca	ı ım
All part numbe		am OF2408 Offset Cam OF2414 Offset Can Te available through the STOCK LOCKS program.	m



	KD, KA 27379, 27380, 27381, 27382, 27383, 273	25 25	
3 <mark>8</mark> 1/2" 'A' D	imension	25	
	limension	25	
5 <mark>8</mark> 23/32" 'A	23/32" 'A' Dimension		
<mark>'8</mark> 15/16" 'A	Dimension	25	
8 1- 5/32"	A' Dimension	25	
8 1-1/2" 'A	Dimension (Not Available Master Keyed)		
	8 1- 5/32" '	8 1- 5/32" 'A' Dimension	

Switch Lock - Momentary & Maintaining - Nickel KD, KA 27379, 27380, 27381, 27382, 27383

	 Multi-function 						
		Rekeyable Switch Lock Parts Provided For:				r:	
		- UL Rated Maintaining & Momentary Contact, Single Pole,	Function	Turn	Key Removable	Function	
	MFSW3-1138	Double Throw Switch, 125/250VAC	1	90° CW	12 & 3	Maintained	10
		7A (Resistive Load)	2	90° CW	12	Momentary	
ý (Lead Length 10" 'A' Dimension 1-3/8"				Spring Back	

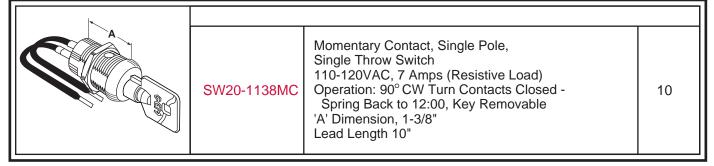
Switch Lock - Maintaining - Nickel Plated


KD, KA 27379, 27380, 27381, 27382, 27383

'A' Dimension, 1-3/8" Lead Length 10"
--

Switch Lock - Momentary - Nickel Plated

KD, KA 27379, 27380, 27381, 27382, 27383





High Security Tubular Key Locks GEM 1000 Series Locks

7 Pin Tumbler



Illustration	Number	Description	Box Qty.
Wood Drawer Lock - C	Chrome Finish	KD, KA 27379, 27380	۵.9.
A A A A A A A A A A A A A A A A A A A	DR 1008	3/8" Bolt Throw Key Pulls at 12:00 & 6:00 180° Key Turn to Open 'A' Dimension 7/8"	25
Sliding Door Lock - Cl	nrome Finish	KD, KA 27379, 27380	
	SD 1990	Plunger Action Wood Door Lock 15/32" Bolt Throw 90° Key Turn - Plunger Slides Out To Lock 'A' Dimension, 1-1/32" Key Pull at 12:00 only in unlocked position (3:00) Turn key back to 12:00 to remove key, then push plug in to lock	25
Plain Shaft Lock with	Bayonette Lock	KD, KA 27379, 27380, 27381, 27382, 27383	
A	PS 1058 AD (NON-STOCK)	'A' Dimension, 8" 'B' Dimension, 5/8" 'C' Dimension, 1-1/2" 90° Key Turn Key Pulls at 12:00 & 3:00	
c Z	Note: Pri	ce based on 'A' Dimension of 8", for other length add \$2.00 to list.	
Threaded Shaft Lock -	Nickel Finish	KD, KA 27379, 27380, 27381	
	TS 1058BD	'A' Dimension, 8", 'B' Dimension, 5/8", 'C' Dimension, 1-1/2" 2 Key Pulls at 12 and 6	10
	TS 1058U	'A' Dimension, 8", 'B' Dimension, 5/8", 'C' Dimension, 1-1/2" 4 Key Pulls at 12, 3, 6 and 9	10
C B		Note: Prices based on 'A' Dimension of 8" Add \$1.00 to list for longer lengths.	

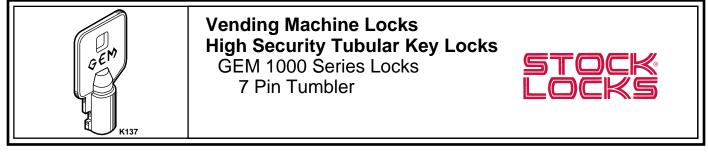


Illustration	Number	Description	Box Qty.		
Inner Cylinder - Nicke	l Finish	KD, KA 27379, 27380, 27381, 27382, 27383, 2738	4, 27385		
A					
	YPT 1010	Inner Cylinder for POP-OUT T Handles Meets NAMA Standards 'A' Dimension, 59/64"	10		
POP-OUT T Handle Sr	nall - Chrome F	inish KD, KA 27379, 27380, 27381, 27382, 27383			
1.13/16"	(NON-STOCK)	Short Bodied T Handle			
1-13/16"	PT 1015	Cam Operated Handle, Supplied with Inner Cylinder, Cam Not Included			
	PT 5	Cam Operated Handle, Inner Cylinder Not Included, Cam Not Included (See Below)			
		See Standard Cams Shown Below			
POP-OUT T Handle - 0	Chrome Finish	KD, KA 27379, 27380, 27381, 27382, 27383			
2-5/8"	(NON-STOCK)	Long Bodied T Handle			
	PT 1013	Cam Operated Handle, Supplied with Inner Cylinder, Cam Not Included			
	PT 13	Cam Operated Handle, Inner Cylinder Not Included, Cam Not Included			
		See Standard Cams Shown Below			
POP-OUT T Handle - Chrome Finish KD, KA 27379, 27380, 27381, 27382, 27383					
	(NON-STOCK)	Long Bodied T Handle w/Threaded Shaft			
	PT 1012	Threaded Shaft Operated Handle, Supplied with Inner Cylinder			
	PT 12	Threaded Shaft Operated Handle, Inner Cylinder Not Included			
		· · · · · ·			
Cams For Pop-Out T Handles Shown Above T Handles PT1015, PT5, PT1013, PT13 (NON-STOCK)					
ST-34	ST-32 .443 SQ.	TT-23 57-34			
; ; ; ; ; ;		+ 1 ¹ 3/16° 0 17/16° 3/16° 0 ST-32			
TT-23					

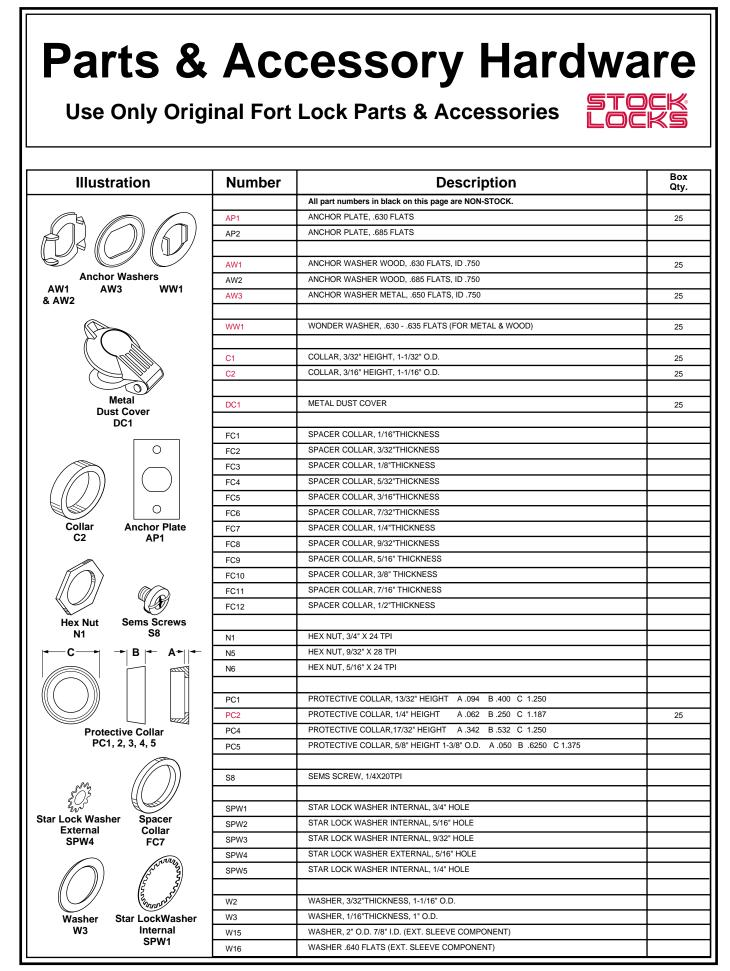


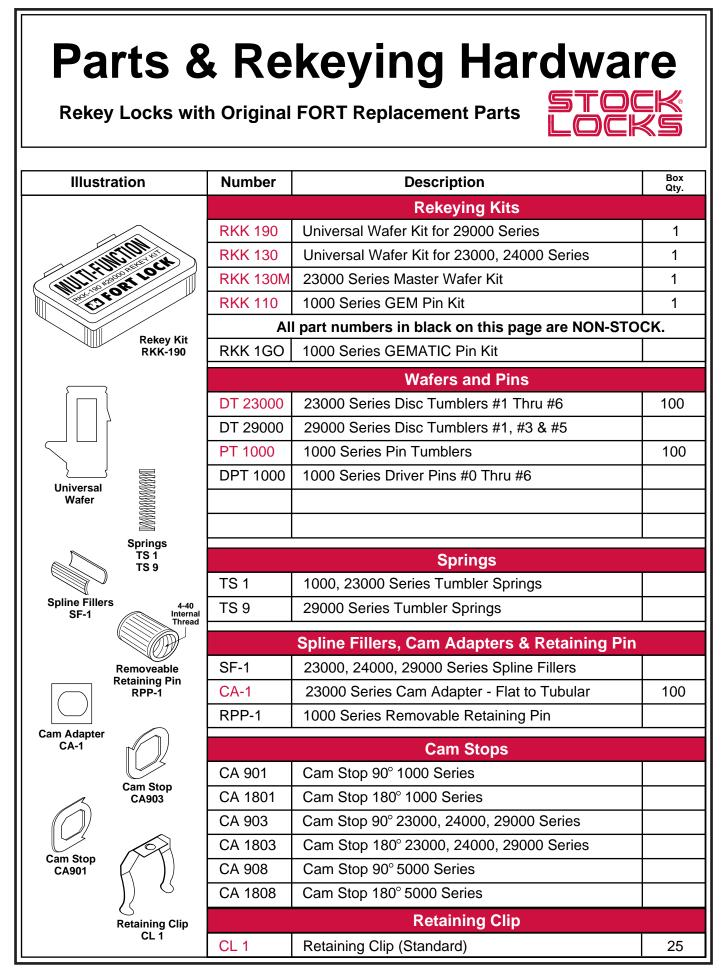
High Security Pin Tumbler Tubular Key Locks

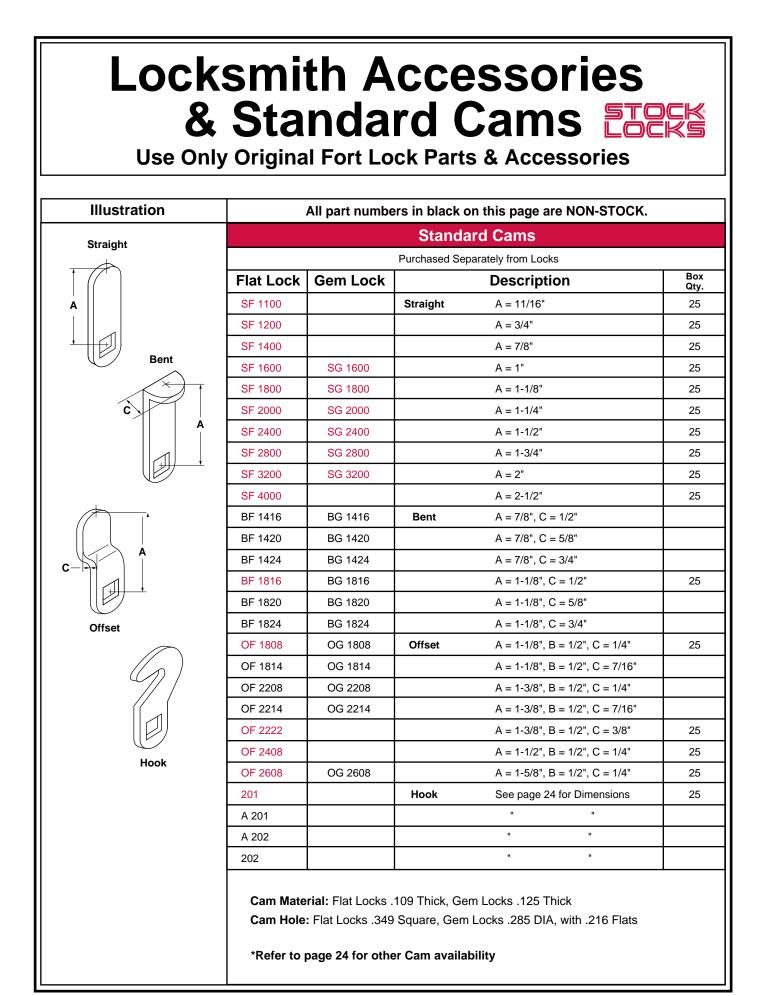
GEMATIC Series - 8 Pin Tumbler Changeable Combination Locks 8 Different Combinations in One Lock

MULTI-FUNCTION

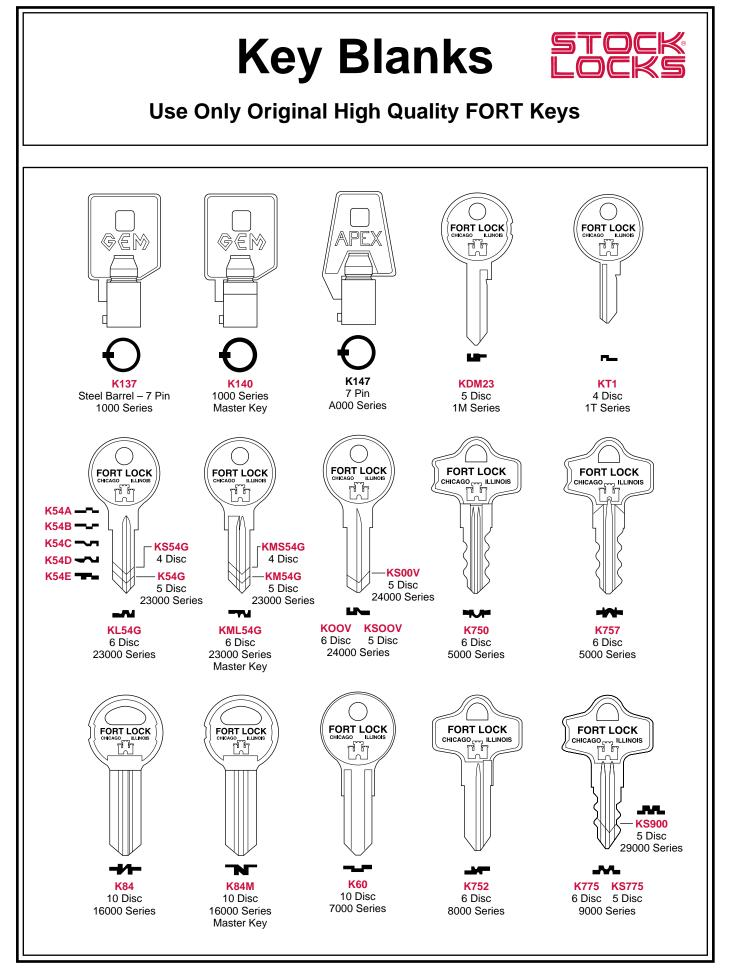
Illustration	Number	Description	Box Qty.		
GEMATIC Cam Locks	- Nickel Finish	(NON-STOCK)			
A	8 Built-in Key Changes - See Below For Key Sets				
	8GS-N1058	23/32" 'A' Dimension, Less Keys			
	8GS-N1078	15/16" 'A' Dimension, Less Keys			
	8GS-N1118	1- 5/32" 'A' Dimension, Less Keys			
	8GS-N1148	1-1/2" 'A' Dimension, Less Keys			
6 5 0		Normal lead time for this product 4-5 weeks.			
GEMATIC Inner Cylind	ler - Nickel Finis	h (NON-STOCK)			
		8 Built-in Key Changes - See Below For Key Sets			
	8GS-YPT1010	Gematic Inner Cylinder - Less Keys For POP-OUT T Handles 'A' Dimension 59/64" See Below For Key Sets			
	Normal lead time for this product 4-5 weeks.				
GEMATIC Change Kou	re - Nickol Finisk	(NON-STOCK)			
	Set of 9 for Gematic Locks				
	Key Set-8GS	Key Sets For Gematic Inner Cylinders & Cam Locks 1 Control Key (To Change Combinations) 8 Change Keys (Lock Operating Keys)	1 Set		
	Normal lead time for this product 3 weeks.				
	\mathbf{C}	FORT			

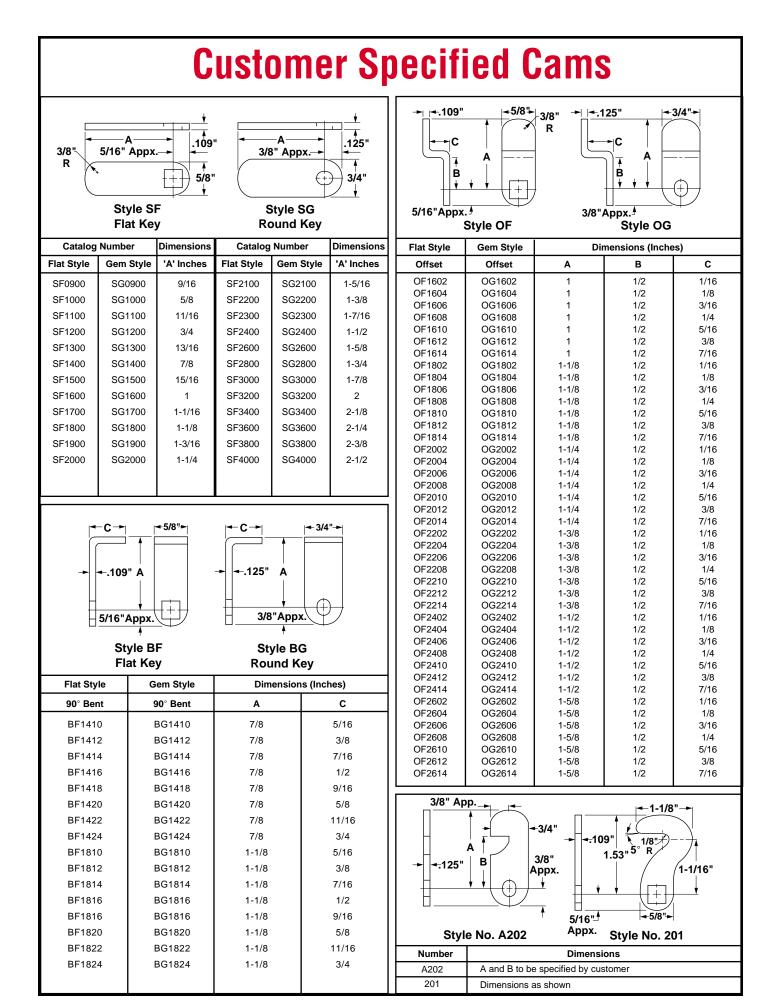






Key Blanks							
Illustration	Number	Description	Box Qty.				
		Key Blanks					
	K137	For 1000 Series Gem Locks	50				
FORT LOCK FORT LOCK FORT LOCK FORT LOCK FORT LOCK	K140	For 1000 Series Gem Master Keyed Locks	50				
	K147	For A000 Series Apex® Locks (NON-STOCK)					
	K54G	For 23000 Series 4 & 5 Disc Tumbler Locks	50				
	KS54G	For 23000 Series 4 Disc Tumbler Locks	50				
	KL54G	For 23000 Series 6 Disc Tumbler Locks	50				
	KS00V	For 24000 Series 5 Disc Tumbler Locks	50				
	K00V	For 24000 Series 6 Disc Tumbler Locks	50				
	KM54G	For 23000 Series 5 Disc Tumbler Locks, Master Keyed Locks	50				
	KML54G	For 23000 Series 6 Disc Tumbler Locks, Master Keyed Locks	50				
	K750	For 5000 Series 750 Keyway Locks	50				
	K757	For 5000 Series 757 Keyway Locks	50				
	K84	For 16000 Series Round Head Locks, Maxi Locks	50				
	K84M	For 16000 Series Round Head Locks, Master Keyed Locks	50				
	K60	For 7000 Series 8 Disc Tumbler Locks	50				
	K752	For 8000 Series Locks	50				
	K775	For 9000 Series 6 Disc Tumbler Locks	50				
	KS775	For 9000 Series 5 Disc Tumbler Locks	50				
	KS900	For 29000 Series 5 Disc Tumbler Locks, & Showcase Locks	50				
	KT1	For 1T Series Locks	50				
К757	KDM23	For 1M Series Locks	50				







NOTES





MAIN OFFICE - FACTORY

200 Old Mill Road, P.O. Box 200 Mauldin, SC 29662 PH: 864-297-6655 FAX: 864-297-9987 www.compxnet.com

WESTERN DISTRIBUTION CENTER

9370 Buffalo Avenue, Unit 104 Rancho Cucamonga, CA 91730 PH: 909-476-7933 FAX: 909-476-8553





COMPX NATIONAL REGISTERED TO ISO 9001 CERTIFICATE NO. A 2695

Rev. 4-03 Printed in U.S.A.